

# 3<sup>nd</sup> ITF Statistical Meeting 17-18 March 2016- PARIS

3.3 – Investment in transport infrastructure 2014 data collection





## **57 ITF Member countries**





# Geographical coverage of the investment questionnaire

Questionnaire send out 14 January / dead line 5 February – Refer to 2014 data

- Questionnaire not sent to ARG, CHL, CHN, ISR, MAR
- No data available for BIH, LIE
- Nos answers received from BLR, UKR

We expect data for 48 countries



## Response rate to the investment questionnaire

- 39 countries provided an answer (32 last year).
- 19 provided complete maintenance data (against 15)
- 7 provided partial maintenance data
- 8 show road maintenance only
   Some major countries do not provide maintenance at all

Still would like to underline perfect submissions from: Croatia, France, Sweden, Slovakia, Serbia, Turkey



## Where do we still need to improve

### **Definition and data coverage**

On going work

### **Complementary information**

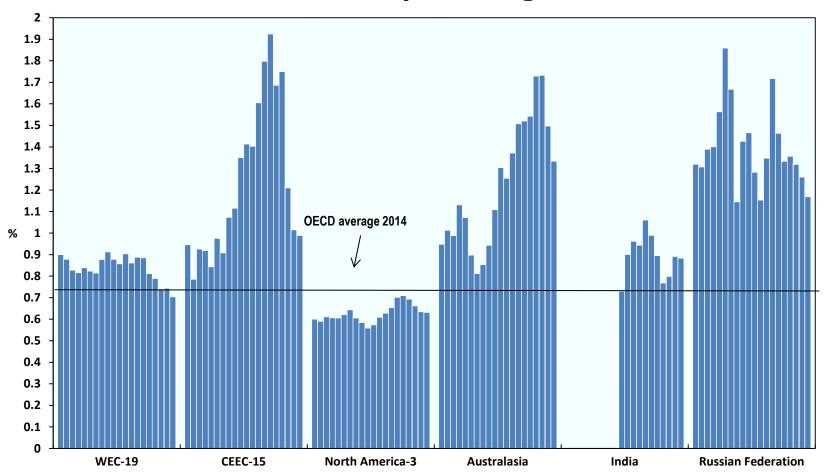
Need to improve the metadata

#### **Deflators used**

- They are needed to compare data series
- Wrong deflator can impact seriously results
- We need you to help updating our deflators list



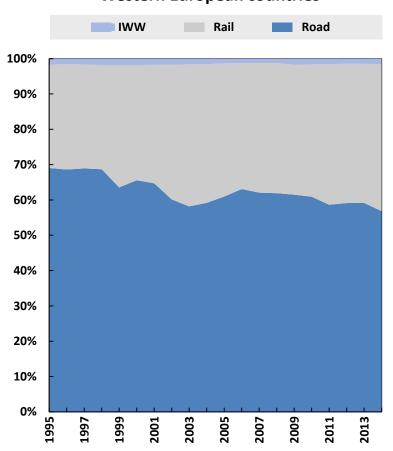
# Investment in Inland Transport Infrastructure by region 1995-2014 as a percentage of GDP



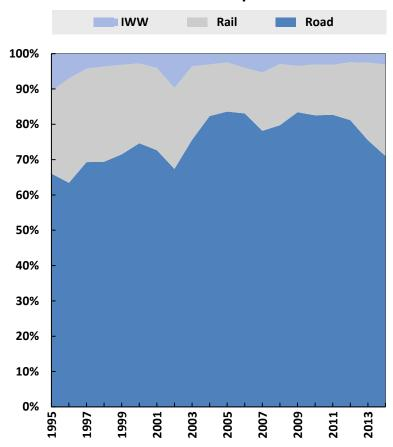


## **Modal Split Evolution**

#### **Western European countries**



#### **Central and Eastern European countries**





### **Next steps**

- Improve the overal picture of investment trends.
- Improve the list of deflators used
- Gather more complementary information

#### **Disseminate results**

- Use OECD Corporate databases (OECD.Stat)
- Data is always included in the ITF Flag ship publication 'Transport Outlook'
- Produce a statistics brief on latest trends before the summer.

### Improve definition and coverage

How to move forward? Suggestions?



# Thank you

Mario BARRETO T +33 (0)1 45 24 97 22 mario.barreto@itf-oecd.org

Office address
2 rue Andre Pascal
75775 Paris Cedex 16

